13971-2 | 13971-3 | 13971-4 | 13971-5

1. SET UP THE POP UP **STRUCTURE**

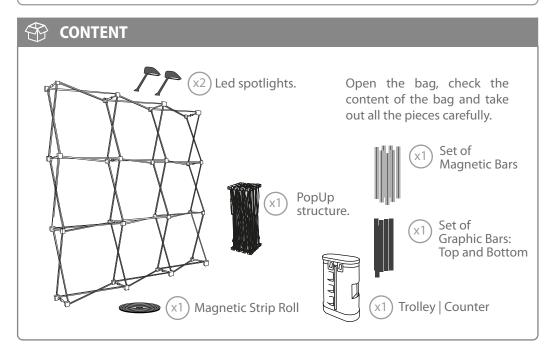















For those cases in which the graphic is **supplied by the client,** we recommend making use of the materials listed in the following **QR code** (scan for downloading Excel file). Please contact us or visit **www.cashdisplay.com** for more information.



2. PUT THE MAGNETIC BARS IN THE **STRUCTURE**

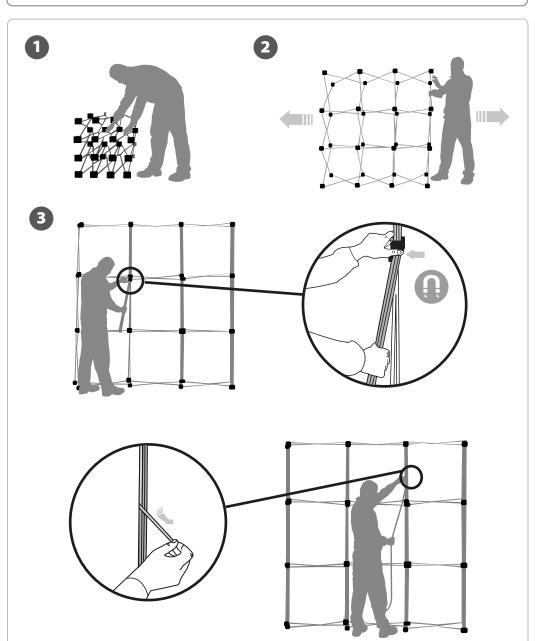
STRAIGHT POP UP MAGNETIC SMART HARDCASE











STRAIGHT POP UP MAGNETIC SMART HARDCASE

13971-2 | 13971-3 | 13971-4 | 13971-5

3. GRAPHIC **ATTACHMENT**











4. STANDING UP THE **POP UP**


13971-2 | 13971-3 | 13971-4 | 13971-5

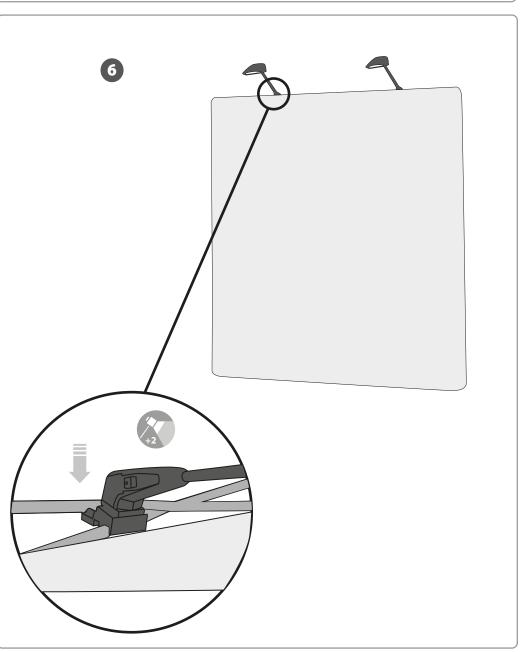












INSTRUCTIONS FEBRUARY 2021